


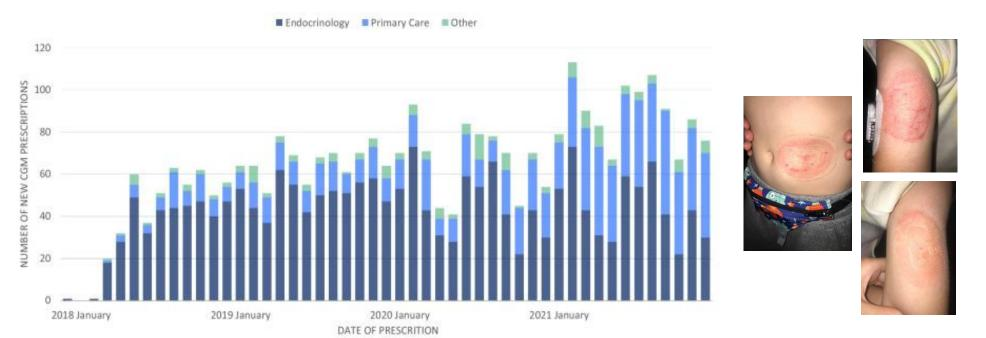
GlucoGuard: A Non-Irritating CGM Adhesive

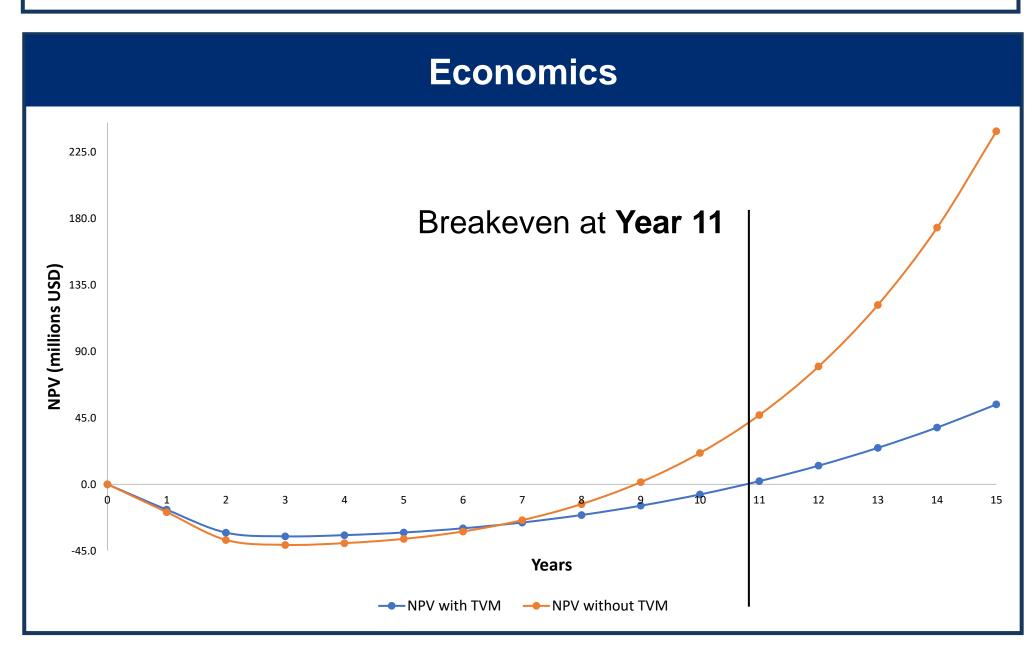
Anshika Agrawal, George Arsnow, Donavan Bridges, and Nicole Knauber

Department of Chemical and Biomolecular Engineering, Johns Hopkins University, Baltimore, MD 21218



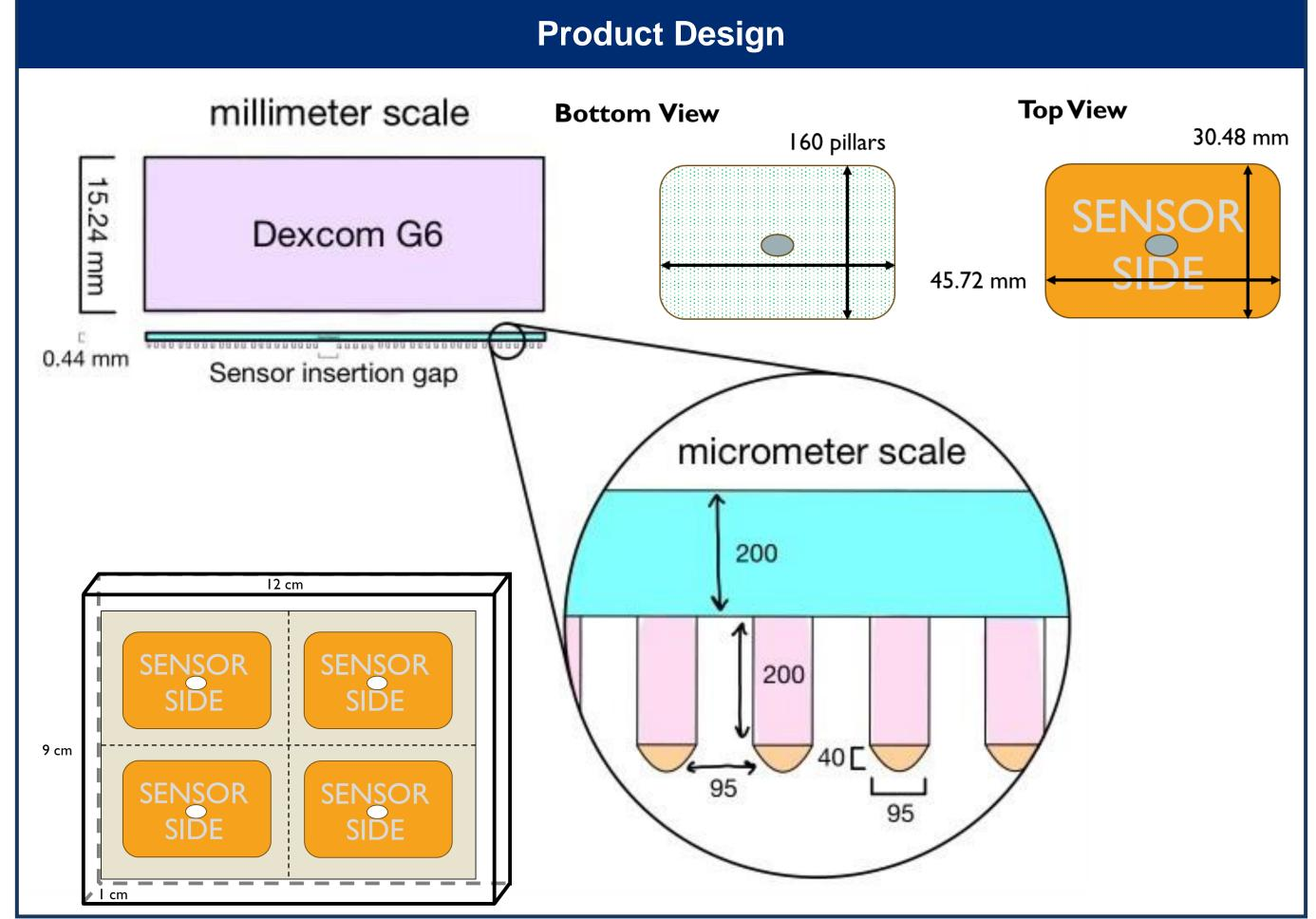
Continuous Glucose Monitor (CGM) usage is on the rise, and as use increases, so too have instances of rash and allergic reactions caused by CGM adhesives. This is challenging for families with children with Type 1 diabetes. We present GlucoGuard, a non-irritating CGM adhesive composed of a polydimethylsiloxane backing and polyvinylsiloxane-functionalized micropillars.

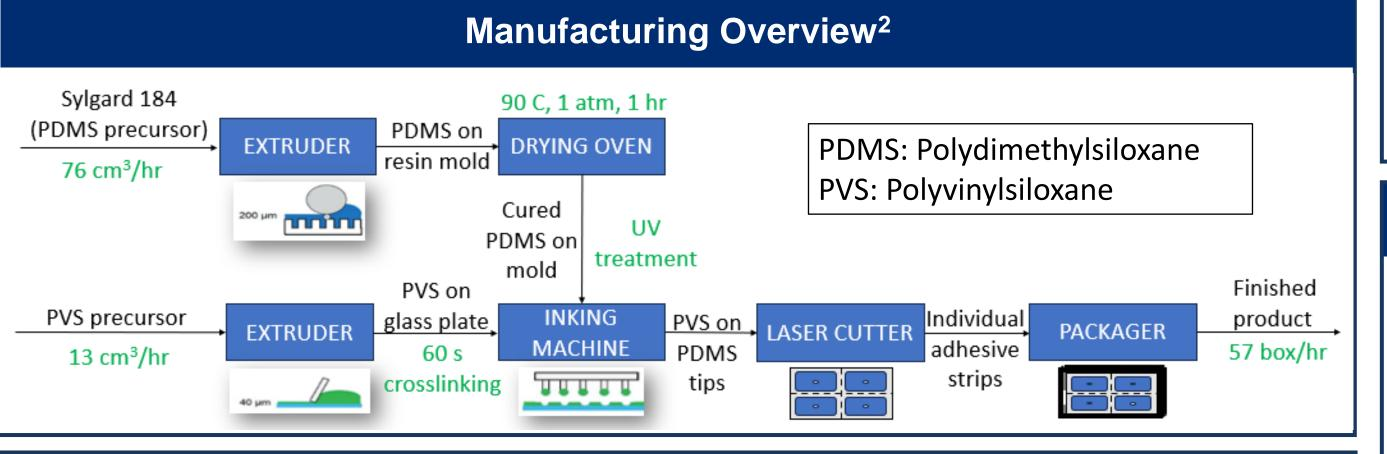


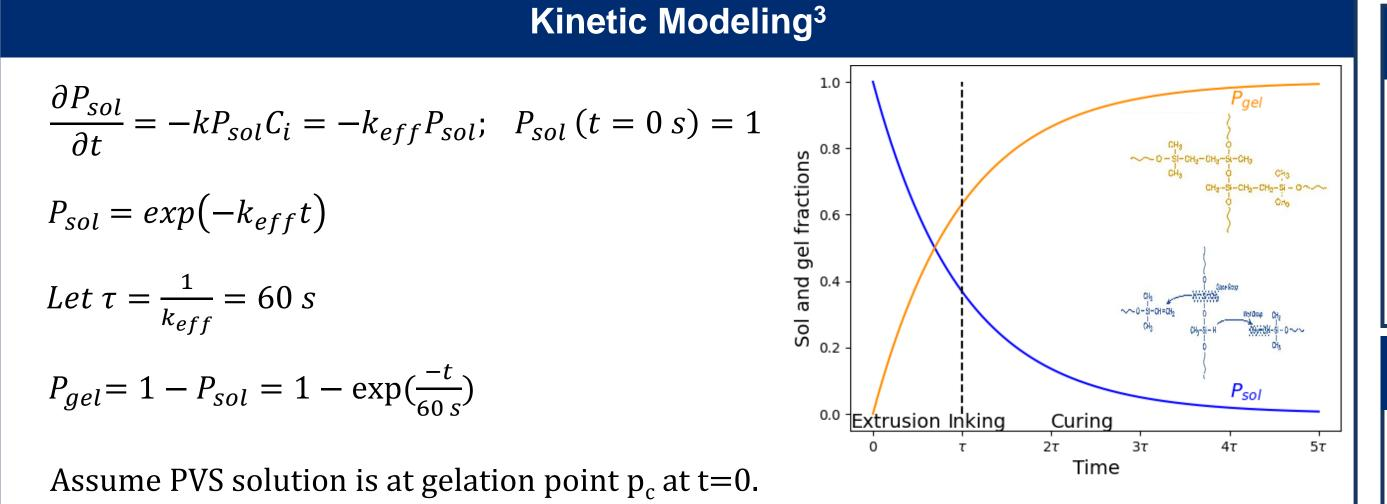


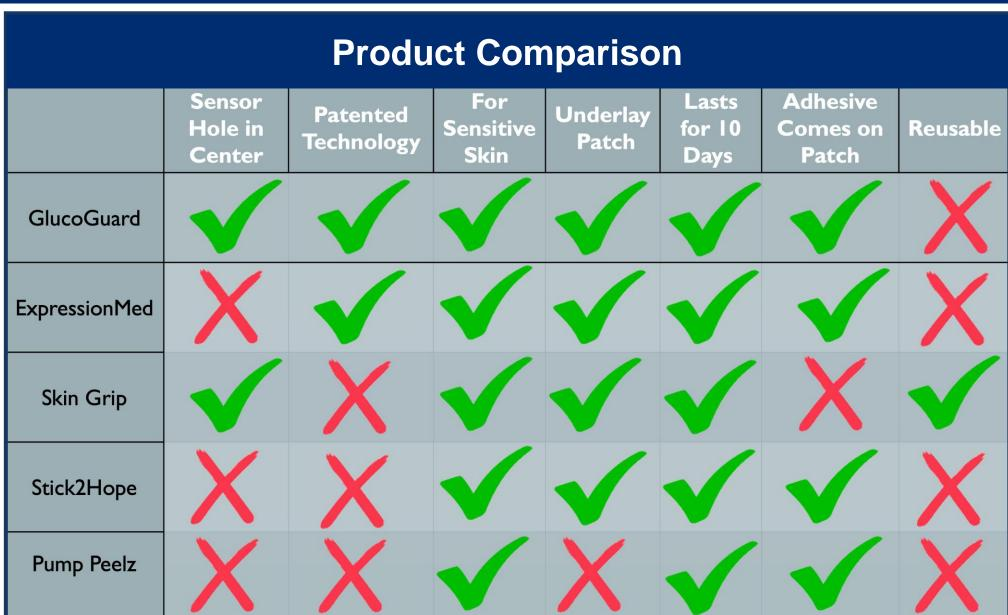
x-Axis [µm]

x-Axis [µm]









Conclusions⁴

Dexcom G6 enables users to ...


- Avoid fingersticks
- Lower A1C
- Alert users of blood glucose highs and lows
- Connect with continuous subcutaneous insulin infusion devices, doctors, family, and friends

However, the Dexcom G6 adhesive often leads to **skin reactions**. Take control of diabetes management and protect your child's skin with **GlucoGuard**, an adhesive patch created to **protect sensitive skin** from irritating Dexcom G6 adhesives.

Future Directions







Adult Type 1 diabetic CGM users

Child and Adult Type 2 diabetic CGM users

Acknowledgements

We would like to thank our course instructor and mentor, **Dr. Lilian Josephson**, for her knowledge and continued support as we developed GlucoGuard this semester. We would also like to thank course instructor **Stephen Farias**, as well as teaching assistants **Ashley Tang** and **Chris Acha**, for their insights and feedback. We appreciate the encouragement throughout the semester.

References

Mayberry, L. S., Guy, C., Hendrickson, C. D., McCoy, A. B., & Elasy, T. (2023). Rates and Correlates of Uptake of Continuous Glucose Monitors Among Adults with type 2 Diabetes in Primary Care and Endocrinology Settings. *Journal of general internal medicine*, 38(11), 2546–2552. https://doi.org/10.1007/s11606-023-08222-3 P. D.-M. Drotlef, M. Amjadi, M. Yunusa, M. Sitti, *Adv. Mater.* 2017, 29, 1701353. https://doi.org/10.1002/adma.201701353 P. Mandikos, M.N. (1998), Polyvinyl siloxane impression materials: An update on clinical use. Australian Dental Journal, 43: 428-434. https://doi.org/10.1111/j.1834-

[4] Sharkus, M (2021, May 10). Troubleshooting the dexcom rash. ExpressionMed. https://expressionmed.com/blogs/news/troubleshooting-the-dexcom-rash